

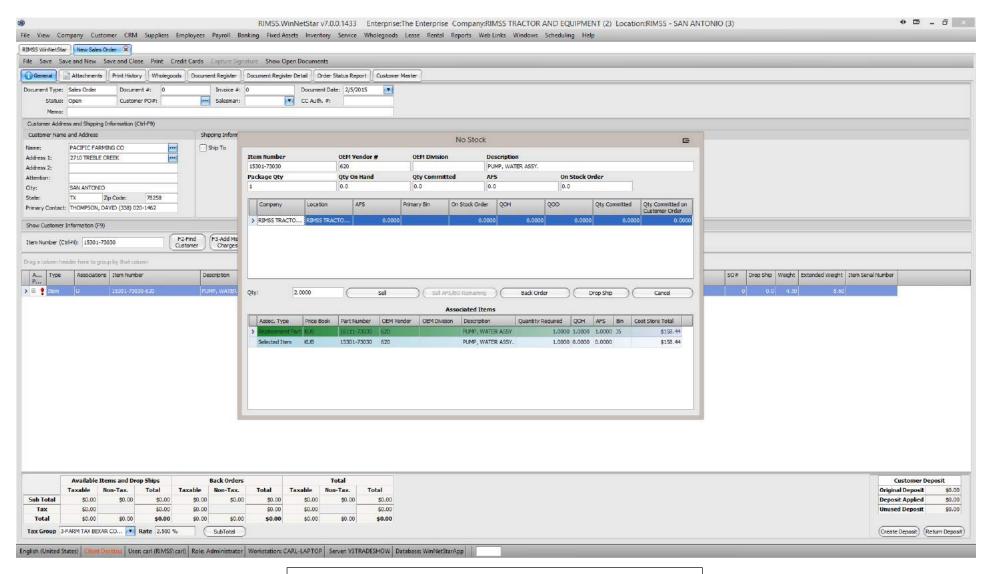
## 2015 WinNetStar Training Classes

**Replacement Parts** 

Software Development-M1 RIMSS Business Systems Technology

Company Confidential Copyright ©1983-2015 RIMSS Business Systems Technology

## **Replacement Parts**



The No Stock popup includes information for Associated Items. This feature allows the user to see Replacement Part information.

Company Confidential Copyright ©1983-2015 RIMSS Business Systems Technology

Item Number	OEM Vendor #	OEM Division	Description	
15301-73030	620		PUMP, WATER ASSY.	
Package Qty	Qty On Hand	Qty Committed	AFS	On Stock Order

	Company	Location	AFS	Primary Bin	On Stock Order	QOH	QOO		Qty Committed	Qty Committed on Customer Order
>	RIMSS TRACTO	RIMSS TRACTO	. 0.0000		0.0000	0.00	0	0.0000	0.00	0.0000
Qty	2.	0000 (	Sell		S/BO Remaining	Back O	der		Drop Ship (	Cancel
	Assoc. Type	Price Book Par	rt Number OEM Ve	ndor OEM Divisio	on Description	Quantity	Required	QOH	AFS Bin	Cost Store Total
>	Replacement Pari	t KUB 161	111-73030 620			ASSY	1.0000	1.0000	1.0000 J5	\$158.44
	Selected Item	KUB 153	301-73030 620		Replace l	tem	1.0000	0.0000	0.0000	\$158.44
					Add Item					
					Show All	Associations				

From this window, a user can right-click on a line item and either Replace an Item, Add an Item or show all of Replacement part information.

Company Confidential Copyright ©1983-2015 RIMSS Business Systems Technology

## **Reviewing Replacement Part Information**

k Item Number Books 💽	OEM Vendor	OEM Division	Iten	n Description						
Books 💽	ALL		1							
	11							Fetch	)	
Class	Pricing Source	Stock Class								
				Include Catalog						
	Class									

The Inventory Master screen contains two items in helping the user view Replacing Part information. The Has Associations is a check box that shows the user that there is replacing information available. The Associations box will show the user a code if there is any type of replacement information. The codes are U, D, S, A or C. The U code denotes an Upstream part or newer part is found. The D code denotes a Downstream part or older part is found. The S code denotes a Supplemental part is found. An A code represents an Accessory part and lastly, the C code, denotes that a Component part is found in the chain.

ation		Price Bo	ak		Number	OEM Vendor	CEM Division		Item Desc	rintian										
	TOR AND E			•	nu ibe		CEM CIVISO	2	Lien Desc	(public)							Fetch	7		
		-					-1													
egory		Group		Cles	5	Pricing Source	Stock Class													
		-		-		<b>T</b>			🔹 🗌 Induc	ie Catalog	Ú.									
	×			31 34																
2.e columi	header here to p	zoup by th	at column																	
nactive 1	Associations		Price Book		Item Number	Description	Primary Bin	QOH ?	Committed	AFS	Cost PCore	Average Cost	Dollar Value	Cost Store Total	List Store	Trade Store Last Sale	Last	Current	Previous 12	
	iii.	Associa	Halo -	Vendor						1 20		11		5	Total	Total Date	Received	Month Sales	Months Sales	
. Deles	и. 11		NT IR	6.70	01075 60614	D'Y T 846					to 00	0.3100	to co	do 21	f0.47	20 31 11/0001	1/1/0001	-	0.0000	
False	U.		KUB	620	01025-60614	BOLT ***	WC.	0.0	0.0		\$0.00		\$0.00	\$0.31			1/1/0001	-		
False	U.	2	KUB	620	01125-60816	BOLT, MOBX25 ***	K6	0.0	0.0		\$0.00			\$0.32			1/1/0001	-	-	
False	0: 0		KUB	620	01125-60820	BOLT, M6XL14 MM SEMS	14	0.0	0.0		\$0.00			\$0.32				-		
False	10		KUB	620	01513-60825	STUD ***	K5	0.0	0.0		\$0.00			\$0.47					0.0000	
) False	u		KUB	620	01517-61025	STUD ***		0.0	0.0		\$0.00			\$0.52					0.0000	
False	0	2	KUB	620	01574-61240	STUD 282	KS	0.0	0.0	0.0	\$0.00			\$0.90			0.00		0.0000	
False	LI.		KUB		01754-60816	BOLT, FLANGE (MB) ***	NO				\$0.00			\$0.90						
) False	0		KUB	620	01774-61025	BOLT, FLANGE		0.0	0.0		\$0.00			\$1.12			1/1/0001			
) False	U.		KUB	620	02074-60160	NUT *** NUT ** *		0.0	0.0		\$0.00			\$0.56			1/1/0001	0	0.0000	
False	u.			620 620	02374-50220			0.0	0.0		\$0.00			\$7.21			1/1/0001		0.0000	
False	U-		KUB			NUT, FLANGE ***		0.0	0.0	0.0	\$0.00			\$0.47			1/1/0001			
7 False	0	2	KUB	620	03017-50525	SCREW, BINDING HEAD ***	K/	0.0	0.0		\$0.00			\$0.15			1/1/0001	1	0.0000	
7 False			KUB	620	04013-00080	WASHER, FLAT		0.0	0.0	0.0	\$0.00			\$0.07			1/1/0301	-	0.0000	
False	U.		KUB	620 620	04015-60060	WASHER, PLAIN ***	107	242	0.0	0.0	\$0.00 \$0.00			\$0.15			1/1/0001	-	0.0000	
) False ) False		2		620	04512-50160	WASHER, M16 SPRING LO WASHER, SPRING ***	K7	0.0	0.0					\$0.15			1/1/0001			
	0		KUB	620		WASHER, SPRING	K7	500	0.0	0.0	\$0.00			\$0.07					0.0000	
) False			KUB		04512-60080		N	0.0	0.0	0.0	\$0.00			\$0.07						
False	U		KUB	620	04512-60120	WASHER, LOOK SPRING M		0.0	0.0	0.0	\$0.00			\$0.07					0.0000	
False	U.	2	KUB	620	04512-60140	WASHER, SPRING M14 ***	ED E CAR	0.0	0.0		\$0.00			\$0.07		I			0.0000	
) False	U	<b>S</b>	KUB	620	04810-00100	ORING ***	FILE CAB	0.0	0.0		\$0.00 \$0.00			\$0.63					0.0000	
False			KUB	620	04810-00110	C-RING ***	FILE CAB	0.0	0.0		\$0.00			\$0.52			1/1/0001		0.0000	
False	0		KUB	620	04810-00120	O-RING ***	FILE CAB	0.0	0.0		\$0.00			\$0.52					0.0000	
False	10 11		KUB	620	04810-00140	O-RING ***	FILE CAB	0.0	0.0		\$0.00 \$0.00			\$0.73		H			0.0000	
) False			KUB	620	04810-00200	O-RING***	FILE CAB	0.0	0.0	0.0	\$0.00			\$0.47			1/1/0001		0.0000	
) False			KUB	620	04810-07230	GRING ***	CB C CHO	0.0	0.0		\$0.00		\$0.00	\$0.94			1/1/0301		0.0000	
False	0		KUB	620	04911-00090	ORING ***	FILE CAB	0.0	0.0	0.0	\$0.00			\$0.28			1/1/0001		0.0000	
False	0		KUB	620	04811-00140	ORING ***	FILE CAB	0.0	0.0	0.0	\$0.00			\$0.28					0.0000	
) False	0		KUB	620	04811-00150	ORING ***	FILE CAB	0.0	0.0		\$0.00			\$0.55			4/20/2012		4.0000	
False	U		KUB	620	04811-00180	ORING ***	FILE CAS	0.0	0.0		\$0.00			\$0.34		1. 1.6.6.6.1.6.6.6.6.7.2			1.0000	
False	U		KUB	620	04911-00200	O RING ***	FILE CAB	0.0	0.0		\$0.00			\$0.76			1/1/0001	- As	0.0000	
) False	H .		KUB	620	04811-05250	ORING ***	FILE CAB	0.0	0.0		\$0.00			\$0.66			1/1/0001		0.0000	
False	U		KUB	620	04811-06370	O-RING	FILE CAB	0.0	0.0	0.0	\$0.00	1,1500	\$0.00	\$1.19	\$1.77	\$1.19 1/1/0001	1/1/0001	1	0.0000	
1,183	3							0.00	0.00	0.00	392,42	124.50	-0.02	-1.00						

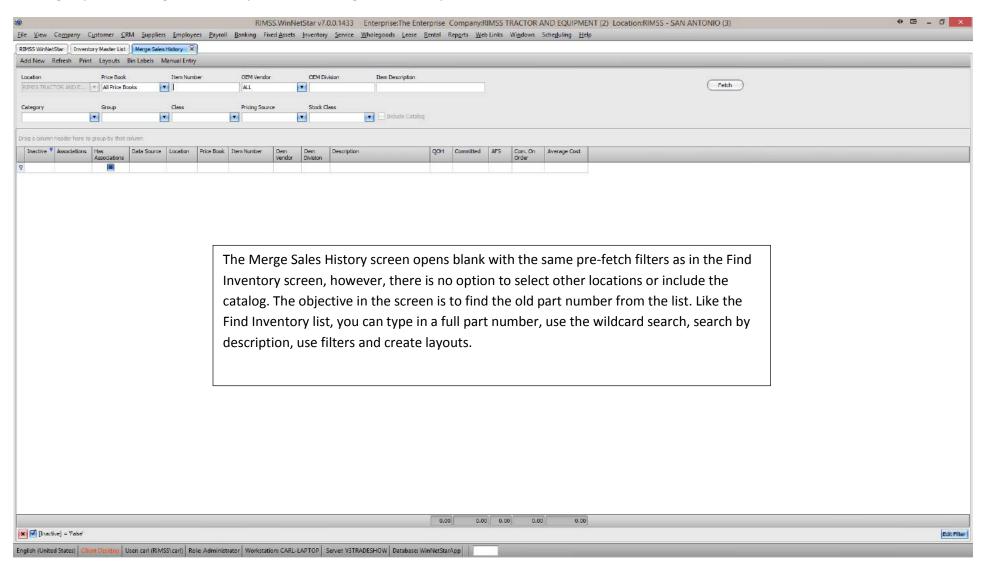
A good way for a user to find obsolete parts, or those that should be merged to a new part number is to open the inventory list and fetch all parts. From there create a filter for all parts with a U in the Associations and a Quantity On Hand of zero. This report represents all parts that should be reviewed and possibly merged with the most current part number.

False	U	✓	KUB	620 K25	01-62500	PANEL, CLUSTER ***		0.0	0.0	0.0	\$0.00	148.5300	\$0.00	\$148.53	\$220.67	\$148.53 1/1/00	1/1/0001	0	0.0000
P	rices Associa	tions	ons																
Dr	ag a column hea	ader here to gro	up by that colu	mn															
	Trees	Dates Dately	D 1 1 1	OEM Vendor	OTH Division		0.17	0.011											
٩,	Туре	Price Book	Part Number	OEM vendor	UEM DIVISION	Description	Quantity Required	QOH	AFS	Bin	Cost Store Total								
۹ ۲	Replaceme		K2501-62502			PANEL CLUSTER ***	Required	1.0000	AFS 1.0000	Bin H7		)							

This part represents a candidate that should be replaced. Part number K2501-62500 has zero on hand, its replacement K2501-62502 has one on hand. A user could mistakenly try to sell the old part number, see that there are no on hand and then back order the part. Steps that can be avoided by merging the old part into the new part. Now, let's go and merge the old part number into the new part number.

## **Merging Part Numbers**

To merge a part number go to Inventory > Utilities > Merge Sales History.

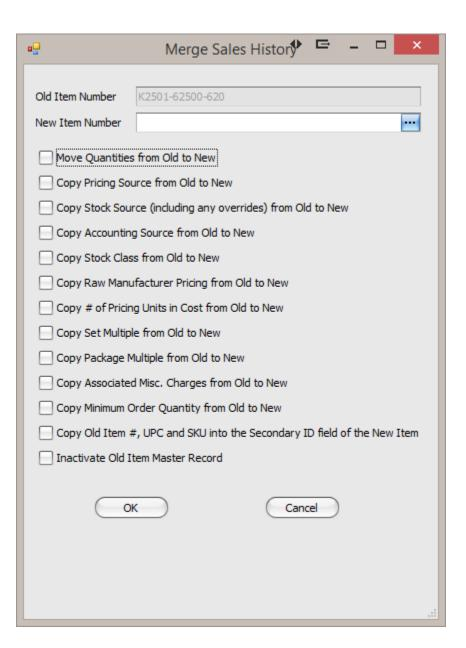


Company Confidential Copyright ©1983-2015 RIMSS Business Systems Technology

Refere Peri Lygisti, Backelo Kenelfergi   Ladie Peri Lygisti, Backelo Kenelfergi   Peri Peri Lygisti, Backelo Kenelfergisti, Backe	RIMSS WinNetStar	y Master List Merge S	Sales History									
Image: Control Model (m) All (m) (m) Image: Control Model (m) Image: Control Model (m) Image: Control Model (m)   Control Model (m) Control M	Add New Refresh Print	Layouts Bin Labels	Manual Entry									
Image: The second se	Location	Price Book	Item Number	OEN Vendor	CEM D	ivision Item Description						
Image:	REMES TRACTOR AND E	All Price Books	K2501-62500	ALL							(Fetch)	
Image:	Category	Group	Cless	Pricing Source	• Stock	Tess						
The charge Date Starter Location Price Book Time Number Deer of Deer												
The charge Date Starter Location Price Book Time Number Deer of Deer		N NO V	19-04	1.71								
Fighte u weak the product of all parts in your system. The format of the screen is similar, however, you may want to add a new column from the Column Chooser, Current Item # - Sales History. This column will help distinguish parts that have been merged and the new master part number related to that merge, showing the most current part in that column . This list can be modified, like the Find Inventory List, to include other columns and allow for							Less Les au 1			1-		
"Fetching" with no filter criteria will produce a list of all parts in your system. The format of the screen is similar, however, you may want to add a new column from the Column Chooser, Current Item # - Sales History. This column will help distinguish parts that have been merged and the new master part number related to that merge, showing the most current part in that column . This list can be modified, like the Find Inventory List, to include other columns and allow for		Associations	rce Location Price Bo	ok. Item Number		Description	QOH Committed		Average Cost	Current Item # - Sales History		
"Fetching" with no filter criteria will produce a list of all parts in your system. The format of the screen is similar, however, you may want to add a new column from the Column Chooser, Current Item # - Sales History. This column will help distinguish parts that have been merged and the new master part number related to that merge, showing the most current part in that column . This list can be modified, like the Find Inventory List, to include other columns and allow for	1											
however, you may want to add a new column from the Column Chooser, Current Item # - Sales History. This column will help distinguish parts that have been merged and the new master part number related to that merge, showing the most current part in that column . This list can be modified, like the Find Inventory List, to include other columns and allow for	E) False U	Location	RIMSS T KUB	K2501-62500	620	PANEL, CLUSTER ***	0.0 0.0	0.0 0.0	148.530	0 K2501-62500-620		
		how help curr	vever, you o distinguis rent part in	may want h parts th	t to add a nat have	a new column fro been merged and	m the Colu d the new m	nn Choos aster par	ser, Cu t num	rrent Item # - : ber related to	Sales History. This column will that merge, showing the most	
0.00 0.00 0.00 1/48.53										<u>.</u>		
Edt Fil							0.00 0.00	0.00	148.53	3		

RIMSS WinNe	Estar Inventory	Master List Merge	Sales History	0												
Add New	Refresh Print	Layouts Bin Label	ls Manual Entr	DY												
Location		Price Book	Item Num	nber	OEM Vendo	ar .	CEM Division	Item Description								
REMISS TRAC	TOR AND E	All Price Books	K2501-6	2500	ALL										(Fetch)	
			2													
Category		Group	Cless		Pricing Sou	rce	Stock Cless	Indude Catal	00							
1									201							
Drag a column	header here to gro	up by that column														
Inactive <sup>9</sup>	Associations Ha	s Data So sociations	urce Location	Price Book	Item Number	Dem Vendor	Oem Desc Division	cription	QOH	Committed AF	S Com. On Order	Average Cost	t Current Item # - Sales Hi	istory		
9	As	asocations		-		vendor	Division				Orde					—
> 🗷 False	U	Location	RIMSS T	, KUB	K2501-62500	620	PANE	BL, CLUSTER ***		0.0	-0.0	0.0 148.53	300 K2501-62500-620			
									Сору							
										e Sales History						
									1555 6	Documents						
									Recon	d Lost Sale						
			Г											-		
				To ir	nitiate t	he IV	lerge, rig	ght-click on t	he line	e item.	There	will be t	three optior	ι <i>,</i> Со	ppy, Merge Sales	
				Hicto	any and	Sho		nents Conv	nly co	nios th	o nart	numbo	r to allow vo	vi fr	om having to	
					-				-	-			-		-	
				rety	pe it in	a list	. Merge	Sales History	begir	ns the p	rocess	to merg	ge the sales	hist	ory between two	
							-	-	-	-			0		,	
				part	s. Show	Doc	uments	shows all tra	nsacti	ons of a	part.					
			L													
									0.00	0.00	0.00 0.	.00 148.	53			
× V [Inact	ive] = 'False'								harmonic all	the second state of the se	10 . J	eret diago				Edit Filter
																was inter-

Colsman   Colsman   Colsman   Colsman   Colsman   Colsman   Colsman   Colsman Colsma Colsma		ate, Sales O	order, Invol 💽 Name	2		Show Quantity	Committed														
A colored for the function of the part. From here you will be able to determine any open documents that may prevent you from merging sales history between two parts. The Show Documents is also available in the Find Inventory List, so this list can be used to	Period										Custom Date Rang	ge									
Deciment New Decime New	Al	•	From: 1/1/2001	To:	2/31/2099	• Feich															
Date Number	ra column header here tr	n group by t	n Bat column																		
M85 TRACTOR 10/32/0214 Provice 75336 1.0000 DACO PARM SUPPLY cerl 2/5/2015 Clowed 0.0000 0.0000 Fabe 110707 \$149.53 \$220.67 \$149.53 \$220.67 clowed 2/5/2015   M85 TRACTOR 11/13/2014 Service Invoice 8514.53 \$220.67 clowed 0.0000 0.0000 Fabe 10030 \$149.53 \$220.67 clowed 2/5/2015   M85 TRACTOR 11/13/2014 Service Invoice 75328 1.0000 Invoice 0.0000 0.0000 Fabe 10030 \$149.53 \$220.67 clowed 2/5/2015   M85 TRACTOR 12/22/2014 Service Invoice 75328 1.0000 Invoice 0.0000 0.0000 Fabe 11707 \$149.53 \$220.67 clowed 1/1/0001   M85 TRACTOR 12/22/2014 Invoice 75328 1.0000 Invoice 75328 1.0000 Invoice 11707 \$149.53 \$220.67 \$149.53 \$220.67 \$149.53 \$220.67 \$149.53 \$220.67 \$149.53 \$220.67 \$149.53 \$220.67	cation Name Doc Dat	cument 🔺	Document Type Description	Document Number	Quantity	Name	Last Modified By	Last Modified Date	Custo Ref ID	. Status		Qua On				Cost	Price	Total Cost	Total Price	Added By	Added By Date
NHS TRACTOR 20/23/2014 Invoke 78328 L0000 DACO PARM SUPPLY out 2/5/2015 Closed 0.0000 0.0000 Fake 117078 \$148.53 \$220.67 \$14.8.53 \$220.67 clises.53 \$220.67 clises.53 \$220.67 clises.53 \$220.67 clises.55 \$220.67 clises.53 \$220.67 c																	_				
IMBS TRACTOR 11/13/2014 Servez Invoce 8391 L0000 PISTACIO GLOBAL carl 2/9/2015 Closed 0.0000 L0000 Fabe 0 51/86.53 5220.67 \$1/86.53 \$220.67 \$1/86.53 \$220.67 \$1/86.53 \$220.67 \$1/86.53 \$220.67 \$1/86.53 \$220.67 \$1/86.53 \$220.67 \$1/86.53 \$220.67 \$1/86.53 \$220.67 \$1/86.53 \$220.67 \$1/86.53 \$220.67 \$1/86.53 \$220.67 \$1/86.53 \$220.67 \$1/86.53 \$220.67 \$1/86.53 \$220.67 \$1/86.53 \$220.67 \$1/80.53	MSS TRACTOR 10/	(1/2014	IR / DI	-12233	3.0000	KUBOTA TRACTOR CORPORATION	cert	2/5/2015		Open	0.00	0.000 0.0000	0.0000	False	0	\$148,53	\$148.53	\$445.59	\$445.59		1/1/0001
INSTRUCTOR 12/15/2014 Sales Order 75327 1.0000 JERRY HEFNER ord 2/5/2015 Coored 0.0000 0.0000 Fales 0 \$148.53 \$220.67<	MSS TRACTOR 10/7	23/2014	Invoice	76326	1.0000	DACO FARM SUPPLY	carl	2/5/2015		Closed	0.00	0.0000	0.0000	False	117078	\$148.53	\$220.67	\$148.53	\$220,67		1/1/0001
MASS TRACTOR12/22/2014Invoke753281.0000BERKY HEFMERcel2/5/2015Closed0.00000.0000Fase117078\$148.53\$220.67\$148.53\$148.53 <td>IMSS TRACTOR 11/7</td> <td>/13/2014</td> <td>Service Invoice</td> <td>8391</td> <td>1.0000</td> <td>PISTACIA GLOBAL</td> <td>carl</td> <td>2/5/2015</td> <td></td> <td>Closed</td> <td>0.00</td> <td>0.0000</td> <td>0.0000</td> <td>False</td> <td>14030</td> <td>\$198.53</td> <td>\$220.67</td> <td>\$198.53</td> <td>\$220.67</td> <td>carl</td> <td>2/5/2015</td>	IMSS TRACTOR 11/7	/13/2014	Service Invoice	8391	1.0000	PISTACIA GLOBAL	carl	2/5/2015		Closed	0.00	0.0000	0.0000	False	14030	\$198.53	\$220.67	\$198.53	\$220.67	carl	2/5/2015
The Show Documents is a transaction detail of the part. From here you will be able to determine any open documents that may prevent you from merging sales history between two parts. The Show Documents is also available in the Find Inventory List, so this list can be used to	IMSS TRACTOR 12/1	15/2014	Sales Order	76327	1.0000	JERRY HEFNER	carl	2/5/2015		Closed	0.00	000.0 000	0.0000	False	0	\$148.53	\$220.67	\$148.53	\$220.67		1/1/0001
determine any open documents that may prevent you from merging sales history between two parts. The Show Documents is also available in the Find Inventory List, so this list can be used to	IMSS TRACTOR 12/7	22/2014	Invoice	76328	1.0000	JERRY HEFNER	carl	2/5/2015		Closed	0.00	0.0000	0.0000	False	117079	\$148.53	\$220.67	\$148.53	\$220.67		1/1/0001
										-								en two	0		
				det pai	termir ts. Th	ne any open docun ne Show Document	nents th ts is also	at may availat	prev ble ir	vent y n the F	ou from Find Inve	merg	ging	sale	s hist	ory b	etwe				
				det pai	termir ts. Th	ne any open docun ne Show Document	nents th ts is also	at may availat	prev ble ir	vent y n the F	ou from Find Inve	merg	ging	sale	s hist	ory b	etwe				
				det pai	termir ts. Th	ne any open docun ne Show Document	nents th ts is also	at may availat	prev ble ir	vent y n the F	ou from Find Inve	merg	ging	sale	s hist	ory b	etwe				
				det pai	termir ts. Th	ne any open docun ne Show Document	nents th ts is also	at may availat	prev ble ir	vent y n the F	ou from Find Inve	merg	ging	sale	s hist	ory b	etwe				
				det pai	termir ts. Th	ne any open docun ne Show Document	nents th ts is also	at may availat	prev ble ir	vent y n the F	ou from Find Inve	merg	ging	sale	s hist	ory b	etwe				
				det pai	termir ts. Th	ne any open docun ne Show Document	nents th ts is also	at may availat	prev ble ir	vent y n the F	ou from Find Inve	merg	ging	sale	s hist	ory b	etwe				
				det pai	termir ts. Th	ne any open docun ne Show Document	nents th ts is also	at may availat	prev ble ir	vent y n the F	ou from Find Inve	merg	ging	sale	s hist	ory b	etwe				



The Merge Sales History option will show this pop-up. The first thing is to find the New Item Number by clicking on the ellipses to initiate the item search. The next check boxes are all determined by the user. That means it is up to the person making the change from the old item to the new item to check the correct boxes that are important to the dealership.

Of note ...

Move Quantities from an old part number to a new part number will automatically create an Inventory Adjustment.

Copy Raw Manufacturer values copies the pricing set by the price file or manually set by the user.

Copy Old Item#, UPC and SKU to the Secondary ID allows a user to still search by the original/old part number in Find Inventory or from a POS Document.

Inactivating the Old Item Master will set this part to Inactive, meaning that it will not be shown in a list, unless the Inactive filter is turned off.

Associations Hass Data Source Location Price Book Item Number Dem Dem Description QQH Committed AFS Com. On Average Cost Current Item # - Sales History   Image: Sub-Stations Image: Su	tegary Group Cless Pricing Source Stock Cless	
In the event that a part needs to be unmerged, the right-click option will show a new option to Un-Merge Sales History. The un-merge will only break the chain between the two parts. An Inventory Adjustment would be required to move quantities back to the original part, along with changing any sourcing, pricing, etc. This process should be handled with care		
In the event that a part needs to be unmerged, the right-click option will show a new option to Un-Merge Sales History. The un-merge will only break the chain between the two parts. An Inventory Adjustment would be required to move quantities back to the original part, along with changing any sourcing, pricing, etc. This process should be handled with care		
Instruction Data Source Text Back </td <td></td> <td></td>		
Institute Association Test Back <th></th> <th></th>		
Non-control		
Inst U Vacance RMSS Two IDS KSS0142502 600 PMEL CUSTER 00 00 1483500 (KS21142502 420   In date D Image: State Hatory State Hatory State Hatory State Hatory   State D Image: State Hatory State Hatory State Hatory State Hatory   State D Image: State Hatory State Hatory State Hatory State Hatory   State Image: State Hatory State Hatory State Hatory State Hatory State Hatory   In the event that a part needs to be unmerged, the right-click option will show a new option to Un-Merge Sales History. The un-merge will only break the chain between the two parts. An Inventory Adjustment would be required to move quantities back to the original part, along with changing any sourcing, pricing, etc. This process should be handled with care	Associations Vendor Division Order	
Image: Degree Degree Degree Image: Degree Degre		
In the event that a part needs to be unmerged, the right-click option will show a new option to Un-Merge Sales History. The un-merge will only break the chain between the two parts. An Inventory Adjustment would be required to move quantities back to the original part, along with changing any sourcing, pricing, etc. This process should be handled with care		
In the event that a part needs to be unmerged, the right-click option will show a new option to Un-Merge Sales History. The un-merge will only break the chain between the two parts. An Inventory Adjustment would be required to move quantities back to the original part, along with changing any sourcing, pricing, etc. This process should be handled with care		
Record Lost Sale In the event that a part needs to be unmerged, the right-click option will show a new option to Un-Merge Sales History. The un-merge will only break the chain between the two parts. An Inventory Adjustment would be required to move quantities back to the original part, along with changing any sourcing, pricing, etc. This process should be handled with care		
In the event that a part needs to be unmerged, the right-click option will show a new option to Un-Merge Sales History. The un-merge will only break the chain between the two parts. An Inventory Adjustment would be required to move quantities back to the original part, along with changing any sourcing, pricing, etc. This process should be handled with care	snow bocuments	
to Un-Merge Sales History. The un-merge will only break the chain between the two parts. An Inventory Adjustment would be required to move quantities back to the original part, along with changing any sourcing, pricing, etc. This process should be handled with care	Record Lost Sale	
to Un-Merge Sales History. The un-merge will only break the chain between the two parts. An Inventory Adjustment would be required to move quantities back to the original part, along with changing any sourcing, pricing, etc. This process should be handled with care		
	In the event that a part needs to be unmerged, the right-click option will show a new option	
	An Inventory Adjustment would be required to move quantities back to the original part,	
	An Inventory Adjustment would be required to move quantities back to the original part, along with changing any sourcing, pricing, etc. This process should be handled with care	
	An Inventory Adjustment would be required to move quantities back to the original part, along with changing any sourcing, pricing, etc. This process should be handled with care	
	An Inventory Adjustment would be required to move quantities back to the original part, along with changing any sourcing, pricing, etc. This process should be handled with care	
	An Inventory Adjustment would be required to move quantities back to the original part, along with changing any sourcing, pricing, etc. This process should be handled with care	
	An Inventory Adjustment would be required to move quantities back to the original part, along with changing any sourcing, pricing, etc. This process should be handled with care	

Company Confidential Copyright ©1983-2015 RIMSS Business Systems Technology